

Project:		Type:
Drawn by:	Catalogue #:	Date:

### Individual Spec Sheet

# **GIMBAL HIGH OUTPUT LED GIMBAL DOWNLIGHT 3.5"**

#### **ORDERING INFORMATION**

Order code:

DL/GIMBAL/RND/12W/30K/BK/STD Model number:

UPC: 069549678118

Case quantity:

#### **PHYSICAL DATA**

**Dimensions in. (mm):** 3.5 (88.9) Shape: Round Finish: Black

Lens type: Clear Polycarbonnate

#### PERFORMANCE DATA

Watts (W): 12 Volts (VAC): 120 Colour temperature (K)1: 3 000 Lumen output (lm)2: 920 Lumen per Watts (Im/W): 77 CRI: 90+ 50 000 Life L70 (h)3: Beam angle (°): 40 **Environment:** Wet location THD (%): <20% Power factor: >0.9

Operating temp. range: - 20 °C / - 4 °F to 45 °C / 113 °F

60

Cable rating: FT6 Dimmable: Yes

Frequency (Hz):

## **COMPATIBLE ACCESSORIES (order separetely)**

Order code	Model number	Type
66049	ACC/MPLATE/3.625IN/SQR/STD	Square mounting plate
66056	ACC/MPLATE/3.625IN/ADJ/STD	Adjustable mounting plate
66142	ACC/3/VAPOR BARRIER/STD	Vapor barrier extender
66820	ACC/MPLATE/3.625IN/HANG.BARS/STD	Mounting plate with hanger bars
66964 <sup>1</sup>	LPDL/ACC/6FT/EXTCABLE/FT6/STD	6' FT6 Extension cord

<sup>&</sup>lt;sup>1</sup>Up to 10 FT6 extension cords can be connected together













LED fixture dimmable fixture

airtight



location



વીઠિ





This lighting equipment complies with Canadian standard ICES-005 for use in residential applications This tighting equipment complex wind in a controlled environment.

Actual performance can vary depending on operating conditions. Specifications are subject to change without notice. Lumens values from Energy Star reported data



<sup>1</sup> Typical colour temperature range: +/- 5 %

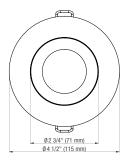
<sup>1</sup> typical colour temperature range: ++7-5 76

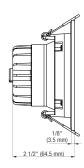
2 Lumen values are derived from photometric testing, Initial lumens range: +/-10 %

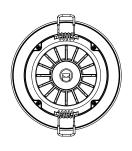
3 Life hours are derived from IESNA LM80-08 testing report and projected per IESNA TM-21-11 extrapolations



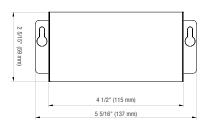
#### **DIMENSIONS**











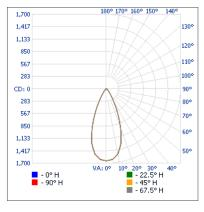




#### PHOTOMETRIC DATA<sup>1</sup>

#### 67811 • DL/GIMBAL/RND/12W/30K/BK/STD • 966.6 Im


#### Polar candela distribution



#### Zonal lumen summary

Zone	Lumens	% Fixture
0-30	777.5	80.4%
0-40	894.2	92.5%
0-60	955.5	98.9%
60-90	11.1	1.1%
70-100	3.5	0.4%
90-120	0	0%
0-90	966.6	100%
90-180	0	0%
0-180	966.6	100%

#### Illuminance at a distance



Qty		Description	Price		
I accept the specifications of the luminaire configuration mentioned above.  Name:					
Company: Signature:					
Signature:			Date:		

Data is based upon tests performed in a controlled environment. Actual performance can vary depending on operating conditions. All products are subject to change or may be discontinued any time without notice.

<sup>&</sup>lt;sup>1</sup> Complete IES files available on our website.