Taymor. | PRODUCT SPECIFICATIONS

SILVER M **BUILDERS SERIES**

SPECIFICATIONS

- SOLID METAL CONSTRUCTION
- 4-IN-1 ADJUSTABLE LATCH FOR DRIVE-IN AND SQUARE MORTISE INSTALLATIONS WITH ADJUSTABLE BACKSET: 2-3/8" (60 mm) - 2-3/4" (70 mm)
- FITS STANDARD DOOR THICKNESS: 1-3/8" (35 mm) 1-3/4" (45 mm)
- STANDARD BORE HOLES: 2-1/8" (54 mm)
- 1-3/4" x 2-1/4" FULL LIP CORNER RADIUS "D" STRIKE
- WR5 5-PIN KEYWAY
- KEYING SERVICE AVAILABLE
- FIRE RATING DOES NOT APPLY TO ENTRY FUNCTION
- COMPATIBLE WITH 5" BACKSET DEADLATCH

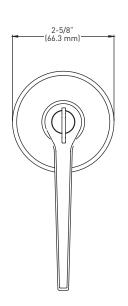


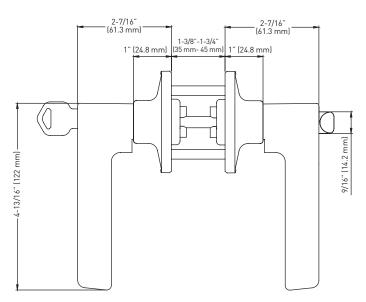


LIFETIME MECHANICAL WARRANTY & 5 YEAR FINISH WARRANTY

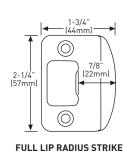


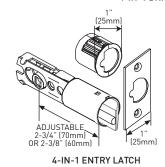


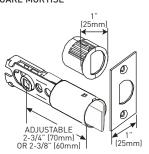




4-IN-1 DRIVE-IN/SQUARE MORTISE







4-IN-1 PRIVACY/PASSAGE LATCH

MEASUREMENTS SUBJECT TO A 3% VARIANCE

MEASUREMENTS ARE FOR REFERENCE ONLY. TAYMOR RESERVES THE RIGHT TO CHANGE THE PRODUCT SPECS WITHOUT NOTICE. FOR PRODUCT WARRANTY, PLEASE VISIT TAYMOR WEBSITE FOR DETAILS www.taymor.com

SILVER MOON BUILDER PACK	ENTRY - KD	PRIVACY	PASSAGE	DUMMY
SATIN NICKEL 15	36-D7510SN	36-D7503SN	36-D7505SN	36-7511SN
POLISHED CHROME 26	36-D7510PC	36-D7503PC	36-D7505PC	36-7511PC
SATIN CHROME 26D	36-D7510SC	36-D7503SC	36-D7505SC	36-7511SC
CASE QTY 20				

