Simplex[®] L1000 Series





- Mechanical Pushbutton Lock
- Single Access Code
- Cylindrical
- Lever

Features

Access Control: Mechanical pushbutton lock eliminates problems and costs associated with

issuing, controlling, and collecting keys and cards. Provides exterior access by

combination, while allowing free egress.

No Battery: Fully mechanical lock eliminates the material and labor expense of

battery replacements

Locking Device: Cylindrical latch with 3-hour UL/ULC fire rating on "A" labeled doors

Number of Codes: Single access code—one easy-to-manage code for all users

Programming: Lock is easily programmed via keypad without removing lock from the door

Handing: Factory-handed; not field reversible

Key Override (Optional): Small format interchangeable cores, large format removable cores

Operation Modes: Pushbutton Access

<u>Passage</u> (select models)—allows access without using the lock entry code. Feature activated from the inside with a thumbturn or key (included with all

passage feature models).

<u>Privacy</u> (select models)—disables the lock from the inside so that the entry code cannot be used to gain access. Access is permitted using the key override only

when in this mode.

Economical: A cost effective access control solution

Mechanical Features

Construction: Heavy-duty cylindrical lock housing with cast front housing, unified trim plate, and

fixed ADA-compliant levers

Numeric Keypad: Vandal resistant, solid metal pushbuttons

Handing: Factory-handed; not field reversible

Standard Finishes: Satin Chrome 26D (626), Antique Brass 05 (609)

Optional Finishes: Bright Brass 03 (605), Bright Chrome 026 (625)

Backset: 23/4" (70 mm), 23/8" (60 mm)

Latch: ½" (13 mm) throw latch, ¾" (19 mm) throw latch (optional)

Minimum Stile Recommended: 5" (127 mm)

Weight: 8.25 lbs. (3.7 kg)

Strike: Standard strike plate; ASA strike plate





Key Override

Small format—Best and equivalents (6 or 7-pin length); core not included Interchangeable Cores:

Removable Cores: Large format—Medeco/ASSA/Yale/Abloy (5 or 6-pin length), Corbin Russwin,

Schlage, and Sargent; core not included

Installation

Door Preparation: Easily installs on wood or metal doors. ASA 161 door preparation with additional

through holes.

Door Thickness: 1%" (35 mm) to 21/4" (57 mm)—Pre-assembled to accommodate

15/8" (41 mm) to 2" (51 mm) doors

Items Supplied Include: Lock assembly, installation manual, full-scale template, combination change plug

and access key, and required installation hardware

Certification and Testing

Accessibility Standard: Americans with Disabilities Act (ADA); fixed ADA-compliant levers

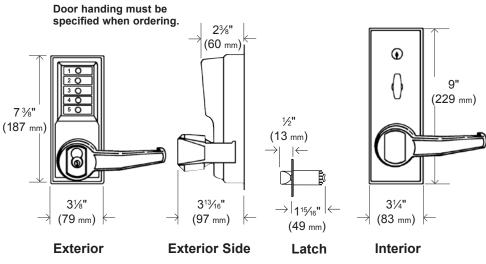
Durability: Compliance with D.O.D. 5220.22M; weather resistant

Fire Rating: 3-hour UL/ULC fire rating for "A" labeled doors

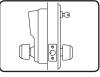
Warranty

Warranty: 3-year warranty

Cylindrical



Model L101x



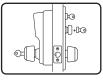
- Combination Entry Interior Combination
- Change

Model L103x



- · Combination Entry
- Interior Combination Change
- Passage

Model L104x



Model L102x

· Combination Entry

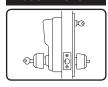
 Interior Combination Change

Kev Override

(not supplied)

- · Combination Entry
- Key Override (not supplied)
- Interior Combination Change
- Passage

Model L1076



- Combination Entry
- Key Override (not supplied)
- · Interior Combination Change
- · Privacy (lockout) available on key override models only