

## baseboard heater

**SERIES** 

#### CONVECTION



#### **FEATURES:**

- Convection Heat
- Quiet Running
- Backwire design
- Built-in cable clamps
- Crushproof element
- All-aluminum element
- Full length safety cutout
- · Baked enamel finish
- Standard color: almond (-A)
- Electrogalvanized 20 gauge front cover, 22 gauge back can
- Reinforced cover
- Soft contoured corners
- 7/8" in diameter knockouts for ½" conduit
- Removable reflector

**OPTIONS:** 

Baseboard heaters are an economical way to provide heat. They are typically used in apartment construction and other rental properties because of low initial cost and maintenance.

Quality components guarantee a long-lasting, reliable heater. Standard color is almond. Special colors available. Customer must provide sample or color chip at time of order. Due to the King painting system an exact color match is not guaranteed.

Four weeks or more lead time is required on all special color baseboard orders. Special pricing will apply.

Institutional grade 18 gauge front covers and 22 gauge back cans are available for special applications. All other specifications are the same as the standard heater. **NOTE:** Baseboard heaters are to be mounted on outside walls to cover the coldest part of a room with a blanket of heat.

### • Color: bright white (-BW) • 18 gauge front cover • Single or Double Pole thermostat



Die-formed corners provide a smooth appearance and added safety

#### **ENGINEERING SPECIFICATIONS:**

Contractor shall supply and install K Series electric convection baseboard heaters manufactured by King Electrical Mfg. Company of the wattage, voltage and length indicated on the plans.

#### **Construction:**

- The heater shall take room air in the bottom (lower front) and discharge it through the top front.
- The heater back, bottom, and top shall be fabricated from electrogalvanized 22 gauge steel. Front panels shall be fabricated from 20 gauge electrogalvanized steel, ribbed longitudinally for extra strength and have center support to resist impact loads.
- The heater casing shall have modern rounded ends and corners to provide a smooth appearance, finished with a baked enamel.
- The heater shall be provided with a continuous capillary sensor tube for thermal protection, extending the full length of the heating element, rated at 175° F, and be a fail-safe type.

- The heater shall have a 44 cubic inch junctionbox at both ends. furnished with five ½" knockouts located on the back, bottom, and side.
- Heater elements shall consist of high quality 80% Nickel and 20% Chromium alloy resistant wire completely surrounded by Magnesium Oxide and enclosed in a rust-resistant sheath. Ribbon aluminum fining shall be compression welded to the sheathed element to provide chimney-type flue for heat transfer.
- Heaters shall be supplied with a one year limited warranty.

#### **Rating and Approval:**

- The heaters shall be available in ratings from 375 through 1,500 Watts at 120 Volts, and 375 to 2,500 Watts at 208-240 and 277 Volts.
- The heaters shall be available in 187 or 250 Watts per lineal foot.
- UL (E29778), cCSAus (43323)











#### 

#### Standard Color: Almond

#### STANDARD DENSITY: 250 WATTS PER FOOT

|         | 120V    |                          | 208V     |                          | 240V     |                          | 277V     |                          |        |               |
|---------|---------|--------------------------|----------|--------------------------|----------|--------------------------|----------|--------------------------|--------|---------------|
| WATTAGE | *MODEL  | UPC<br>#093319<br>PART # | *MODEL   | UPC<br>#093319<br>PART # | *MODEL   | UPC<br>#093319<br>PART # | *MODEL   | UPC<br>#093319<br>PART # | LENGTH | WT.<br>(lbs.) |
| 500     | 2K1205A | 11362                    | 2K2005A  | 11382                    | 2K2405A  | 11410                    | 2K2403A  | 11442                    | 27"    | 6.5           |
| 750     | 3K1207A | 11366                    | 3K2007A  | 11386                    | 3K2407A  | 11414                    | 3K2405A  | 11446                    | 3 ft.  | 8             |
| 1000    | 4K1210A | 11370                    | 4K2010A  | 11390                    | 4K2410A  | 11418                    | 4K2407A  | 11452                    | 4 ft.  | 10.5          |
| 1250    | 5K1212A | 11374                    | 5K2012A  | 11394                    | 5K2412A  | 11422                    | 5K2410A  | 11456                    | 5 ft.  | 13            |
| 1500    | 6K1215A | 11378                    | 6K2015A  | 11398                    | 6K2415A  | 11426                    | 6K2412A  | 11460                    | 6 ft.  | 15            |
| 1750    |         |                          |          |                          | 7K2418A  | 11430                    |          |                          | 7 ft.  | 19            |
| 2000    |         |                          | 8K2020A  | 11402                    | 8K2420A  | 11434                    | 8K2415A  | 11464                    | 8 ft.  | 19            |
| 2500    |         |                          | 10K2025A | 11406                    | 10K2425A | 11438                    | 10K2418A | 11468                    | 10 ft. | 24            |

<sup>\*</sup> Add suffix (-BW) for optional bright white finish. **Note:** Over 6500 ft altitude 210 degree limits required

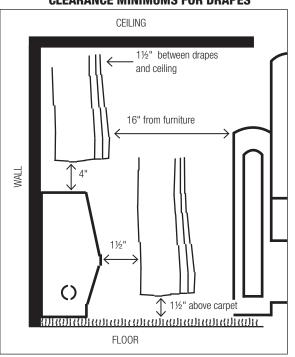
#### LOW DENSITY: 187 WATTS PER FOOT

|         | 20       | 08V 24                   | 40V      |                          |        |               |
|---------|----------|--------------------------|----------|--------------------------|--------|---------------|
| WATTAGE | *MODEL   | UPC<br>#093319<br>PART # | *MODEL   | UPC<br>#093319<br>PART # | LENGTH | WT.<br>(lbs.) |
| 375     | 2K2405A  | 11410                    | 2K2403A  | 11442                    | 27"    | 6.5           |
| 563     | 3K2407A  | 11414                    | 3K2405A  | 11446                    | 3 FT.  | 8             |
| 750     | 4K2410A  | 11418                    | 4K2407A  | 11452                    | 4 FT.  | 10.5          |
| 938     | 5K2412A  | 11422                    | 5K2410A  | 11456                    | 5 FT.  | 13            |
| 1125    | 6K2415A  | 11426                    | 6K2412A  | 11460                    | 6 FT.  | 15            |
| 1313    | 7K2418A  | 11430                    |          |                          | 7 FT.  | 19            |
| 1500    | 8K2420A  | 11434                    | 8K2415A  | 11464                    | 8 FT.  | 19            |
| 1875    | 10K2425A | 11438                    | 10K2418A | 11468                    | 10 FT. | 24            |

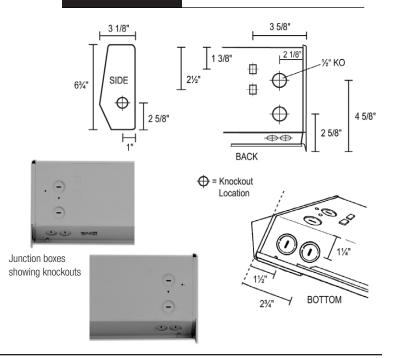
<sup>\*</sup> Add suffix (-BW) for optional bright white finish. **Note:** Over 8000 ft Altitude 210 degree limits required

# Advanced Ribbon Finning Bonded to Aluminum Sheath MgO Packed Element Coiled NiChrome Wire Crush Proof Design

#### **CLEARANCE MINIMUMS FOR DRAPES**



#### DIMENSIONS:









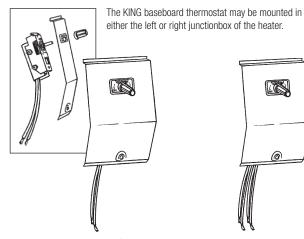
#### ACCESSORIES:

| *MODEL   | DESCRIPTION   | UPC<br>#093319<br>PART # | WT.<br>(lbs.) |
|----------|---|--------------------------|---------------|
| BKC      | Corner Connector  | 11472                    | 1             |
| BKR120   | Duplex Receptacle Cover Plate<br>(requires separate circuit)          | 11492                    | 1             |
| BKLT120  | Load Transfer Cover Plate (Heat / Cool / Off) 120V                    | 11480                    | 1.5           |
| BKLT240  | Load Transfer Cover Plate (Heat / Cool / Off) 240V                    | 11482                    | 1.5           |
| BKHCT240 | Heat / Cool Switch 240V<br>double pole thermostat - juction box cover | 11478                    | 1.5           |
| BKCB1    | 4" Relay Control Box (relays not included)                            | 11518                    | 1.5           |
| BKCB2    | 8" Dual Relay Control Box (relays not included)                       | 11490                    | 3             |
| BKT1     | Built-in Single Pole Single Throw Thermostat Kit                      | 11496                    | 1             |
| BKT2     | Built-in Double Pole Single Throw Thermostat Kit                      | 11502                    | 1             |
| BKT1-TP  | Built-in Tamperproof Thermostat Kit Single Pole Single<br>Throw       | 11528                    | 1             |
| BKT2-TP  | Built-in Tamperproof Thermostat Kit Double Pole Single<br>Throw       | 11530                    | 1             |
|          | 12 Oz. Can Spray Paint - Bright White                                 | 19565                    | .75           |
|          | 12 Oz. Can Spray Paint - Almond                                       | 19568                    | .75           |

<sup>\*</sup> Add suffix (-BW) for optional bright white finish



BKR120 - Duplex Receptacle Cover Plate (requires separate circuit)





BKT1 - Built-In Thermostat Kit SPST

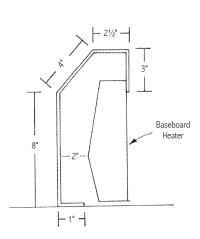


BKT2 - Built-In Thermostat Kit DPST






K-Series Heater Shield



| MODEL       | SHIELD (specify color - Almond or White)<br>NON CANCELLABLE NON-RETURNABLE ITEM<br>(NCNR) | UPC<br>#093319<br>PART # | WT.<br>(lbs.) |
|-------------|---|--------------------------|---------------|
| SHIELD-33"  | K-Series Heater Shield for 27" Baseboard  | 10290                    | 6             |
| SHIELD-42"  | K-Series Heater Shield for 3' Baseboard   | 10291                    | 7             |
| SHIELD-54"  | K-Series Heater Shield for 4' Baseboard   | 10292                    | 8.5           |
| SHIELD-66"  | K-Series Heater Shield for 5' Baseboard   | 10293                    | 10            |
| SHIELD-78"  | K-Series Heater Shield for 6' Baseboard   | 10294                    | 11            |
| SHIELD-102" | K-Series Heater Shield for 8' Baseboard   | 10295                    | 14            |

NON CANCELLABLE NON-RETURNABLE ITEM (NCNR)

<sup>\*</sup>Requires separate circuit



Baseboard 18 Gauge Cover Adder NON-CANCELLABLE NON-RETURNABLE ITEM (NCNR)

| MODEL             | COVER (specify color - Almond or White) | UPC<br>#093319<br>PART # | WT.<br>(lbs.) |
|-------------------|---|--------------------------|---------------|
| BB-18ga Cover 2'  | 18 Gauge Cover for 27" Baseboard        | 52054                    | 1.5           |
| BB-18ga Cover 3'  | 18 Gauge Cover for 3' Baseboard         | 52056                    | 2             |
| BB-18ga Cover 4'  | 18 Gauge Cover for 4' Baseboard         | 52058                    | 2.6           |
| BB-18ga Cover 5'  | 18 Gauge Cover for 5' Baseboard         | 52060                    | 3.65          |
| BB-18ga Cover 6'  | 18 Gauge Cover for 6' Baseboard         | 52062                    | 4             |
| BB-18ga Cover 8'  | 18 Gauge Cover for 8' Baseboard         | 52064                    | 5.3           |
| BB-18ga Cover 10' | 18 Gauge Cover for 10' Baseboard        | 52052                    | 6.2           |

Add the appropriate part number to the price of the baseboard for 18 gauge covers





