

MOTORIZED STEEL BELLS

BL-6B/BL-10B



Description

Mircom's BL-6B and BL-10B Motorized Steel Bells are designed for today's fire alarm applications. The durable steel construction provides loud resonant tones necessary for fire alarm installations.

The BL-6B and BL-10B bells use a varistor suppression element to prevent RFI and EMF noise problems to modern fire alarm control panels.

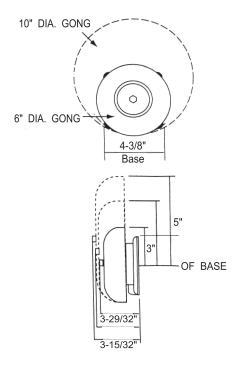
The motor used on the BL-6B and BL-10B bells operate at a very low current (20 mA) to maximize the number of bells per circuit. Both models are equipped with a pigtail connection for wiring.

Both the BL-6B and BL-10B mount on a standard 4" square electrical box for indoor use or on a BB-206WP weatherproof backbox for outdoor applications. Mounting on a 4" octagon outlet box requires the MP-101 Universal Mounting Plate.

Features

- Low current draw (20 mA)
- 6 and 10 inch diameter steel shells for long term reliability
- RFI and EMF suppression prevents noise problems to the fire alarm control panel
- Polarized for DC supervision
- Pigtail connection
- Standard 4 inch square electrical box mounting
- Weatherproof backbox available for outdoor applications
- Red finish

Dimensions



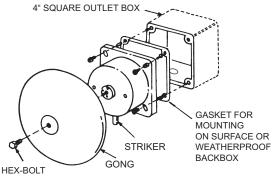


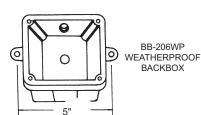




CATALOG NUMBER

Installation Instructions





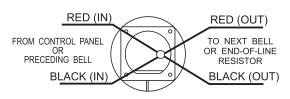
Installation Instructions:

- 1. Remove the bell.
- Wire the bell in the circuit.
- 3. Mount ball mechanism on 4" square standard outlet box with the striker facing down.
- 4. Replace the bell.
- The bell must be mounted a minimum of 8 ft. above the floor, or as close to the ceiling as possible.
- Polarized bell provides red(+) and black(-) lead wires.
 When you install the bell, polarity must be observed.

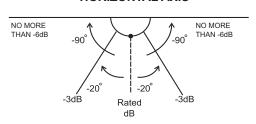
Caution:

When electrical supervision is required, use in and out leads as shown.

WIRING (REAR VIEW) D.C. BELLS (OBSERVE POLARITY)



HORIZONTAL AXIS



Notes:

- 1. Observe polarity.
- 2. Red wires positive (+).
- 3. Black wires negative (-).
- For installation in Canada, installation must comply to Canadian Electrical Code, Part 1, ULC-S524-01, the standard for the installation of fire alarm system, and only subject to final acceptance of local AHJ.
- 5. For indoor use: Motor fire bell only.
- For outdoor use: Motor fire alarm bell attached to waterproof box only.
- 7. Mounting to a 4" octagon box requires MP-101 mounting plate.

Specifications

Model	Description	Voltage	Rated Current	Sound Level at 10 ft. dB
BL-6B	6" Motorized Steel Bell	24 VDC	20 mA	85
BL-10B	10" Motorized Steel Bell	24 VDC	20 mA	85

Ordering Informtion

Model	Description			
BL-6B	6" Motorized Steel Bell			
BL-10B	10" Motorized Steel Bell			
Accessories				
BB-206WP	Weatherproof Backbox			
MP-101	Universal Mounting Plate			
M-1995	Yard Hood			
SG-206	Grill for 6" Bell Boxes			
SG-206S	Brushed Stainless Steel Grill for 6" Bell Backbox			
SG-210	Grill for 10" Bell Backbox			
SG-210S	Brushed Stainless Steel Grill for 10" Backbox			

NOT TO BE USED FOR INSTALLATION PURPOSES.

Distributed by:			

